May 2022

Basking Ridge Market Insights

Basking Ridge

MAY 2022

UNDER CONTRACT

UNITS SOLD

May 2022 May 2021 % Change

47	\$822K	\$725K	29	\$821K	\$735K
Total	Average	Median	Total	Average	Median
Properties	Price	Price	Properties	Price	Price
-28%	1%	-8%	-40%	7%	20%
Decrease From	Increase From	Decrease From	Decrease From	Increase From	Increase From
May 2021					

Property Statistics

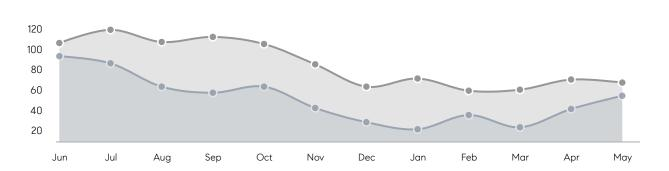
			o en ange
ERAGE DOM	16	20	-20%
OF ASKING PRICE	105%	101%	
ERAGE SOLD PRICE	\$821,871	\$766,281	7.3%
OF CONTRACTS	47	65	-27.7%
W LISTINGS	62	76	-18%
ERAGE DOM	18	25	-28%
OF ASKING PRICE	105%	102%	
ERAGE SOLD PRICE	\$1,001,600	\$1,057,808	-5%
OF CONTRACTS	26	45	-42%
W LISTINGS	34	53	-36%
ERAGE DOM	11	13	-15%
OF ASKING PRICE	104%	101%	
ERAGE SOLD PRICE	\$422,472	\$421,750	0%
OF CONTRACTS	21	20	5%
	OF ASKING PRICE ERAGE SOLD PRICE OF CONTRACTS W LISTINGS ERAGE DOM OF ASKING PRICE ERAGE SOLD PRICE OF CONTRACTS W LISTINGS ERAGE DOM OF ASKING PRICE ERAGE DOM OF ASKING PRICE	ERAGE DOM 16 OF ASKING PRICE 105% ERAGE SOLD PRICE \$821,871 OF CONTRACTS 47 W LISTINGS 62 ERAGE DOM 18 OF ASKING PRICE 105% ERAGE SOLD PRICE \$1,001,600 OF CONTRACTS 26 W LISTINGS 34 ERAGE DOM 11 OF ASKING PRICE 104% ERAGE SOLD PRICE \$422,472	ERAGE DOM 16 20 OF ASKING PRICE 105% 101% ERAGE SOLD PRICE \$821,871 \$766,281 OF CONTRACTS 47 65 W LISTINGS 62 76 ERAGE DOM 18 25 OF ASKING PRICE 105% 102% ERAGE SOLD PRICE \$1,001,600 \$1,057,808 OF CONTRACTS 26 45 W LISTINGS 34 53 ERAGE DOM 11 13 OF ASKING PRICE 104% 101% ERAGE SOLD PRICE \$422,472 \$421,750

Basking Ridge

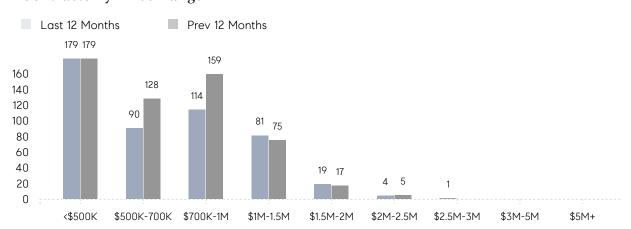
MAY 2022

Monthly Inventory

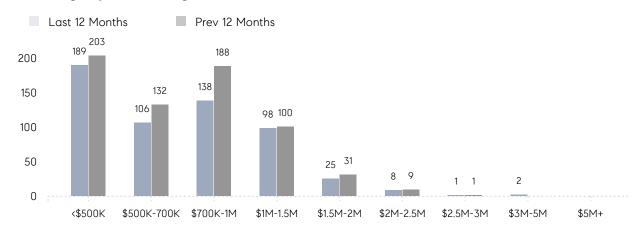




Contracts By Price Range



Listings By Price Range



COMPASS



Compass makes no representations or warranties, express or implied, with respect to future market conditions or prices of residential product at the time the subject property or any competitive property is complete and ready for occupancy or with respect to any report, study, finding, recommendation or other information provided by Compass herein. Moreover, no warranty, express or implied, is made or should be assumed regarding the accuracy, adequacy, completeness, legality, reliability, merchantability or fitness for a particular purpose of any information, in part or whole, contained herein. All material is presented with the understanding that Compass shall not be deemed to provide legal, accounting or other professional services. This is not intended to solicit the purchase or sale of any property. Any and all such warranties are hereby expressly disclaimed. Equal Housing Opportunity.

© Compass. All Rights Reserved. This information may not be copied, used or distributed without Compass' consent.